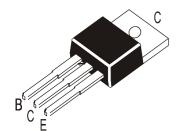


TÜV
MANAGEMENT SERVICE

BARON

An ISO/TS16949 and ISO 9001 Certified Company

### **PLASTIC POWER TRANSISTORS**



BD243, A, B, C NPN BD244, A, B, C PNP

TO-220 Plastic Package

Complementary Silicon Transistors intended for a wide variety of Switching and Amplifier Applications, Series and Shunt Regulators, Driver and Output stages of Hi-Fi Amplifiers

ABSOLUTE MAXIMUM RATINGS (T<sub>a</sub>=25°C)

| ABSOLUTE MAXIMUM RATINGS (T <sub>a</sub> =25°C) |                 |              |        |        |        |      |
|---|-----------------|--------------|--------|--------|--------|------|
| DESCRIPTION                                     | SYMBOL-         | BD243 BD243A |        | BD243B | BD243C | UNIT |
| DESCRIPTION                                     | STWIBUL         | BD244        | BD244A | BD244B | BD244C | UNIT |
| Collector Emitter Voltage                       | $V_{CEO}$       | 45           | 60     | 80     | 100    | V    |
| Collector Base Voltage                          | $V_{CBO}$       | 45           | 60     | 80     | 100    | V    |
| Emitter Base Voltage                            | $V_{EBO}$       |              | 5.0    |        | V      |      |
| Collector Current Continuous                    | I <sub>C</sub>  |              | 6.0    |        |        |      |
| Collector Current Peak                          | I <sub>CM</sub> |              | 10     |        |        |      |
| Base Current                                    | I <sub>B</sub>  |              | 2.0    |        |        |      |
| Power Dissipation upto T <sub>c</sub> =25°C     | $P_{D}$         |              | 65     |        |        | W    |
| Derate above 25°C                               |                 |              | 0.52   |        |        | W/ºC |
| Power Dissipation upto T <sub>a</sub> =25°C     | $P_D$           | 2.0          |        |        | W      |      |
| Derate above 25°C                               |                 | 16           |        |        | mW/ºC  |      |
| Storage Temperature                             | $T_{stg}$       | - 65 to +150 |        |        | °C     |      |
| Junction Temperature                            | T <sub>j</sub>  | 150          |        |        | ۰C     |      |

#### THERMAL RESISTANCE

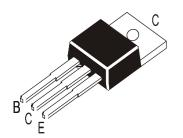
| Junction to Case                | R <sub>th (j-c)</sub> | 1.92 | °C/W |
|---------------------------------|-----------------------|------|------|
| Junction to Ambient in free air | R <sub>th (j-a)</sub> | 62.5 | °C/W |

# ELECTRICAL CHARACTERISTICS (T<sub>c</sub>=25°C unless specified otherwise)

| DESCRIPTION                     | SYMBOL           | TEST CONDITION MIN        |     | MAX | UNIT |
|---------------------------------|------------------|---------------------------|-----|-----|------|
| Collector Emitter (sus) Voltage | $*V_{CEO(sus)}$  | $I_C=30$ mA, $I_B=0$      |     |     |      |
|                                 |                  | BD243/BD244               | 45  |     | V    |
|                                 |                  | BD243A/BD244A             | 60  |     | V    |
|                                 |                  | BD243B/BD244B             | 80  |     | V    |
|                                 |                  | BD243C/BD244C             | 100 |     | V    |
| Collector Cut Off Current       | I <sub>CEO</sub> | $V_{CE}=30V$ , $I_{B}=0$  |     |     |      |
|                                 |                  | BD243, A / BD244, A       |     | 0.7 | mA   |
|                                 |                  | $V_{CE}$ =60V, $I_{B}$ =0 |     |     |      |
|                                 |                  | BD243B, C/ BD244B, C      |     | 0.7 | mA   |

BD243\_244Rev\_1 301202E

# **PLASTIC POWER TRANSISTORS**



BD243, A, B, C NPN BD244, A, B, C PNP

TO-220 Plastic Package

ELECTRICAL CHARACTERISTICS (T<sub>c</sub>=25°C unless specified otherwise)

| ELECTRICAL CHARACTERISTIC            | ECTRICAL CHARACTERISTICS (T <sub>c</sub> =25°C unless specified otherwise) |   |    |     |      |
|--------------------------------------|--|---|----|-----|------|
| DESCRIPTION                          | SYMBOL   | TEST CONDITION MIN                        |    | MAX | UNIT |
| Collector Cut Off Current            | ces  | $V_{CE}=V_{CEO}(max), V_{BE}=0$           |    | 0.4 | mA   |
| Emitter Cut Off Current              | I <sub>EBO</sub>   | $V_{EB}$ =5 $V$ , $I_{C}$ =0              |    | 1.0 | mA   |
| DC Current Gain                      | *h <sub>FE</sub>   | I <sub>C</sub> =0.3A, V <sub>CE</sub> =4V | 30 |     |      |
|                                      |  | $I_C=3A$ , $V_{CE}=4V$                    | 15 |     |      |
| Collector Emitter Saturation Voltage | *V <sub>CE (sat)</sub>   | $I_C=6A$ , $I_B=1A$                       |    | 1.5 | V    |
| Base Emitter on Voltage              | *V <sub>BE(on)</sub>   | $I_C=6A$ , $V_{CE}=4V$                    |    | 2.0 | V    |

<sup>\*</sup>Pulse Test : Pulse width <300ms, Duty Cycle <2%

### **DYNAMIC CHARACTERISTIC**

| DESCRIPTION               | SYMBOL           | TEST CONDITION                     | MIN | MAX | UNIT |
|---------------------------|------------------|------------------------------------|-----|-----|------|
| Small Signal Current Gain |                  | $I_C$ =0.5A, $V_{CE}$ =10V, f=1KHz | 20  |     |      |
| Transition Frequency      | **f <sub>T</sub> | $I_C$ =0.5A, $V_{CE}$ =10V, f=1MHz | 3   |     | MHz  |

# **SWITCHING CHARACTERISTICS**

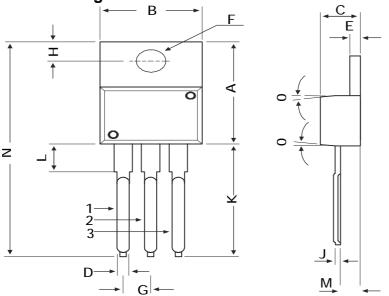
| DESCRIPTION   | SYMBOL           | TEST CONDITION   | TYP | UNIT |
|---------------|------------------|--|-----|------|
| Turn On Time  | t <sub>on</sub>  | V <sub>cc</sub> =30V, I <sub>c</sub> =6A, I <sub>B1</sub> =I <sub>B2</sub> =0.6A | 0.3 | μs   |
| Turn Off Time | t <sub>off</sub> | ν <sub>cc</sub> –σον, ι <sub>c</sub> –σΛ, ι <sub>B1</sub> –ι <sub>B2</sub> –σ.σΛ | 0.6 | μs   |

<sup>\*\*</sup> $f_T$ =/ $h_{fe}$ /\*  $f_{test}$ 

BD243\_244Rev\_1 301202E

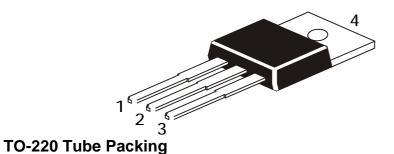
TO-220 Plastic Package

**TO-220 Plastic Package** 



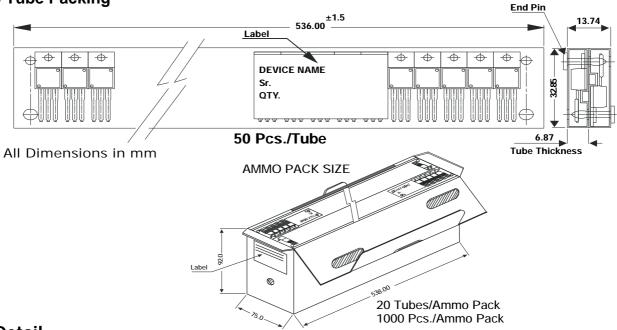
| DIM | MIN   | MAX   |  |  |  |
|-----|-------|-------|--|--|--|
| Α   | 14.42 | 16.51 |  |  |  |
| В   | 9.63  | 10.67 |  |  |  |
| С   | 3.56  | 4.83  |  |  |  |
| D   | _     | 0.90  |  |  |  |
| E   | 1.15  | 1.40  |  |  |  |
| F   | 3.75  | 3.88  |  |  |  |
| G   | 2.29  | 2.79  |  |  |  |
| Н   | 2.54  | 3.43  |  |  |  |
| J   |       | 0.56  |  |  |  |
| K   | 12.70 | 14.73 |  |  |  |
| L   | 2.80  | 4.07  |  |  |  |
| М   | 2.03  | 2.92  |  |  |  |
| N   | 31.2  |       |  |  |  |
| О   | 7 DEG |       |  |  |  |

All diminsions in mm.



# Pin Configuration

- 1. Base
- 2. Collector
- 3. Emitter
- 4. Collector



# **Packing Detail**

| PACKAGE | STANDARD PACK   |                | INNER CARTON BOX    |      | OUTER CARTON BOX  |       |        |
|---------|-----------------|----------------|---------------------|------|-------------------|-------|--------|
|         | Details         | Net Weight/Oty | Size                | Oty  | Size              | Qty   | GrWt   |
| TO-220  | 200 pcs/polybag | 396 gm/200 pcs | 3" x 7.5" x 7.5"    | 1.0K | 17" x 15" x 13.5" | 16.0K | 36 kgs |
|         | 50 pcs/tube     | 120 gm/50 pcs  | 3.5" x 3.7" x 21.5" | 1.0K | 19" x 19" x 19"   | 10.0K | 29 kgs |

BD243\_244Rev\_1 301202E

**Notes** 

BD243, A, B, C NPN BD244, A, B, C PNP

TO-220 Plastic Package

#### Disclaimer

The product information and the selection guides facilitate selection of the CDIL's Discrete Semiconductor Device(s) best suited for application in your product(s) as per your requirement. It is recommended that you completely review our Data Sheet(s) so as to confirm that the Device(s) meet functionality parameters for your application. The information furnished in the Data Sheet and on the CDIL Web Site/CD are believed to be accurate and reliable. CDIL however, does not assume responsibility for inaccuracies or incomplete information. Furthermore, CDIL does not assume liability whatsoever, arising out of the application or use of any CDIL product; neither does it convey any license under its patent rights nor rights of others. These products are not designed for use in life saving/support appliances or systems. CDIL customers selling these products (either as individual Discrete Semiconductor Devices or incorporated in their end products), in any life saving/support appliances or systems or applications do so at their own risk and CDIL will not be responsible for any damages resulting from such sale(s).

CDIL strives for continuous improvement and reserves the right to change the specifications of its products without prior notice.



CDIL is a registered Trademark of Continental Device India Limited

C-120 Naraina Industrial Area, New Delhi 110 028, India.

Telephone + 91-11-2579 6150, 5141 1112 Fax + 91-11-2579 5290, 5141 1119

email@cdil.com www.cdilsemi.com